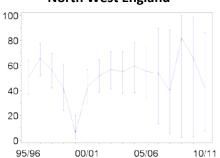
# Waterbird population trend analysis of the Mersey Estuary SPA, Mersey Narrows & North Wirral Foreshore pSPA and Ribble & Alt Estuaries SPA

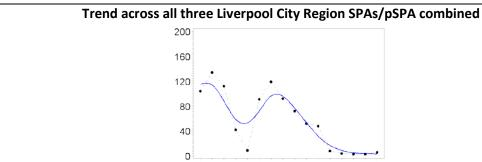
Annex B - Population trends of each species on each SPA and a comparison of each relative to a composite of all three

First published 27 May 2015



Bewick's Swan





95/96

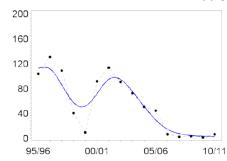
### **Site Trend**

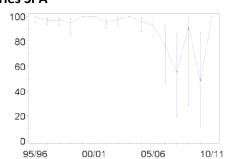
### Site trend relative to overall trend

# Ribble and Alt Estuaries SPA

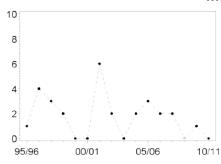
05/06

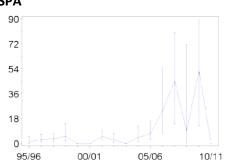
00/01





### **Mersey Estuary SPA**



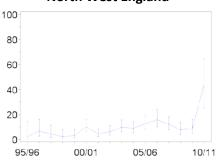


Mersey Narrows and North Wirral Foreshore pSPA

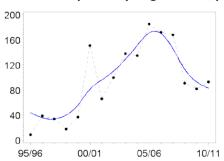
This species has never been record during standard WeBS counts at this location

### **Whooper Swan**

# Liverpool City Region SPAs/pSPAs relative to North West England



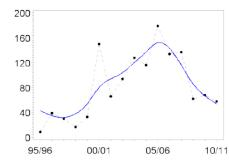
# Trend across all three Liverpool City Region SPAs/pSPA combined

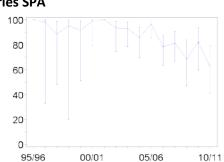


### Site Trend

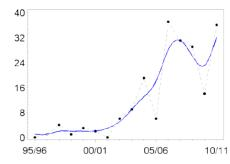
### Site trend relative to overall trend

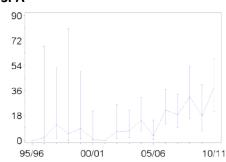
### **Ribble and Alt Estuaries SPA**

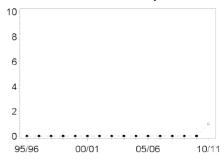


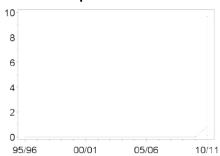


### **Mersey Estuary SPA**



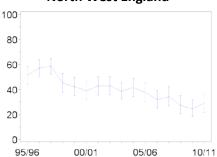




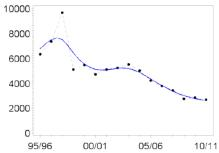


### Shelduck

# Liverpool City Region SPAs/pSPAs relative to North West England



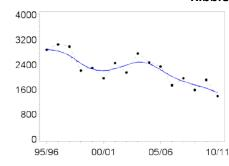


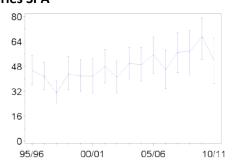


### **Site Trend**

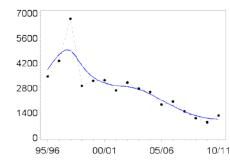
### Site trend relative to overall trend

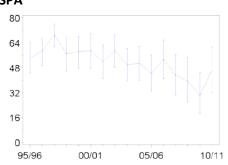
### **Ribble and Alt Estuaries SPA**

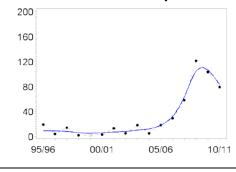


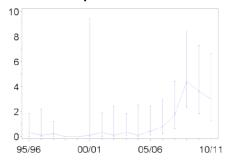


### **Mersey Estuary SPA**



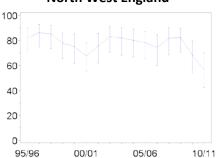


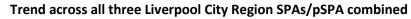


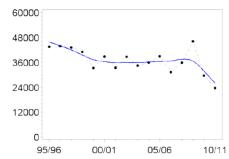


Wigeon





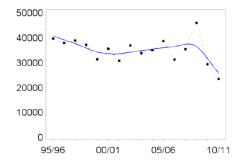


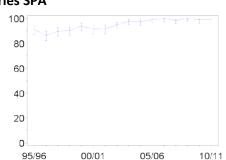


### **Site Trend**

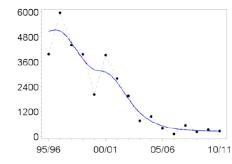
### Site trend relative to overall trend

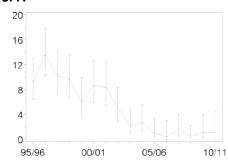
### **Ribble and Alt Estuaries SPA**

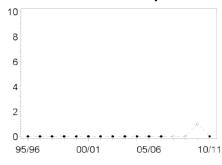


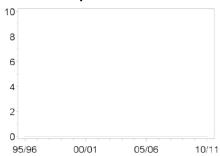


### **Mersey Estuary SPA**

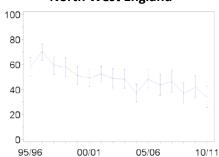


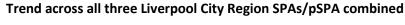


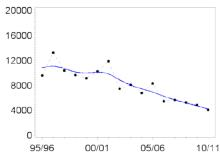




Teal



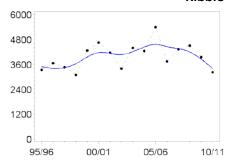


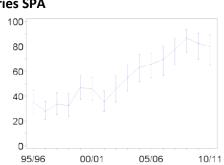


### Site Trend

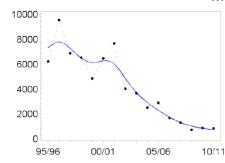
### Site trend relative to overall trend

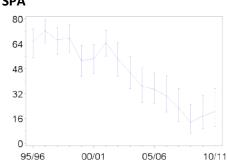
### **Ribble and Alt Estuaries SPA**

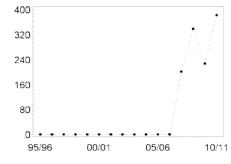


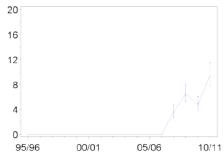


### **Mersey Estuary SPA**

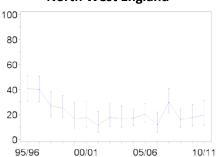




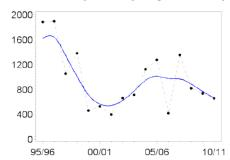




**Pintail** 



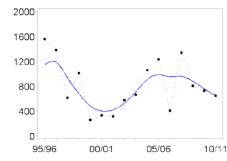




# Site Trend

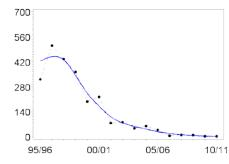
### Site trend relative to overall trend

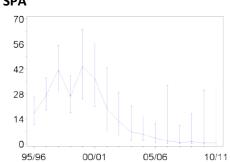
# **Ribble and Alt Estuaries SPA**

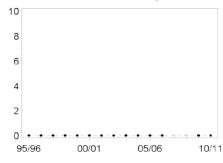


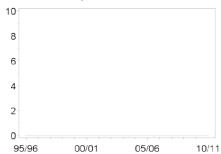


### **Mersey Estuary SPA**



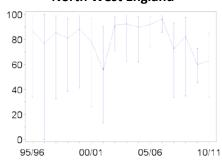


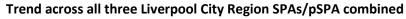


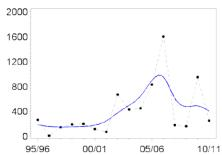


### **Common Scoter**

# Liverpool City Region SPAs/pSPAs relative to North West England



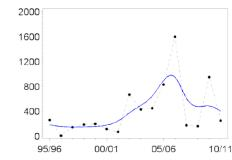


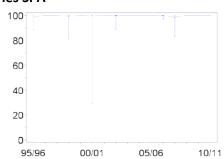


### Site Trend

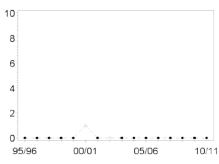
### Site trend relative to overall trend

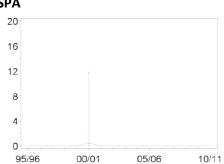
### **Ribble and Alt Estuaries SPA**

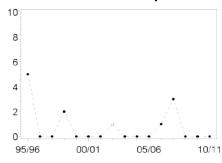


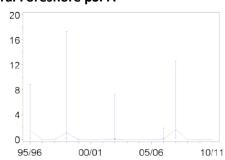


### **Mersey Estuary SPA**



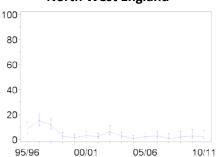




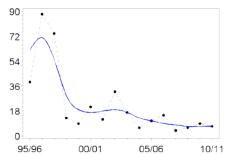


### **Great Crested Grebe**

# Liverpool City Region SPAs/pSPAs relative to North West England



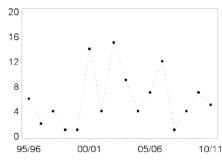


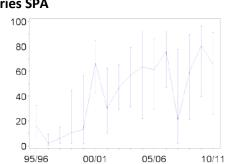


# Site Trend

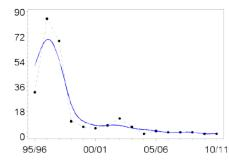
### Site trend relative to overall trend

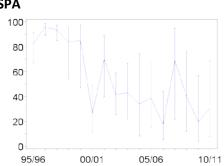
# Ribble and Alt Estuaries SPA

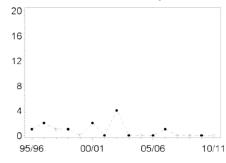


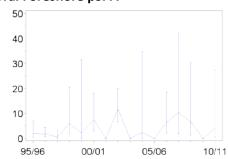


### **Mersey Estuary SPA**



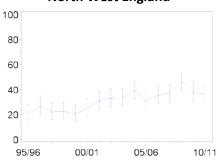


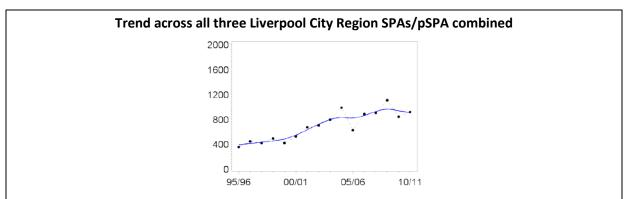




### **Cormorant**

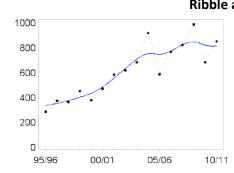
# Liverpool City Region SPAs/pSPAs relative to North West England

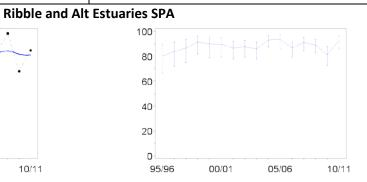


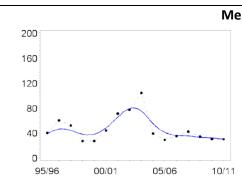


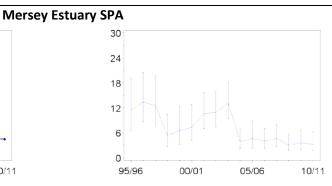
# Site Trend

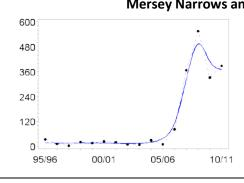
### Site trend relative to overall trend

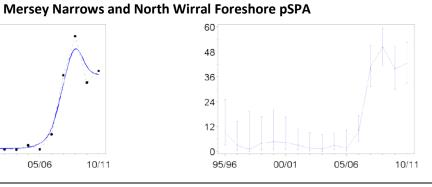






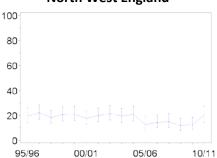




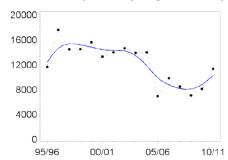


### Oystercatcher

# Liverpool City Region SPAs/pSPAs relative to North West England



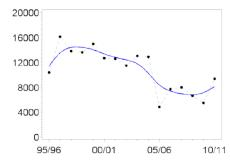


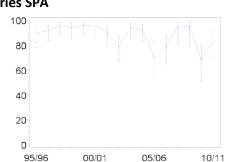


### **Site Trend**

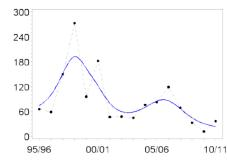
### Site trend relative to overall trend

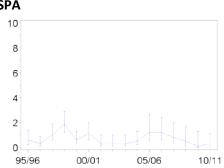
### **Ribble and Alt Estuaries SPA**

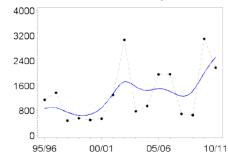


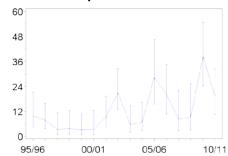


### **Mersey Estuary SPA**



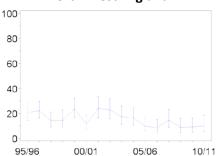




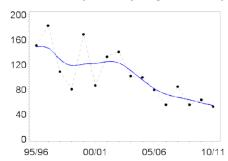


# **Ringed Plover**

# Liverpool City Region SPAs/pSPAs relative to North West England



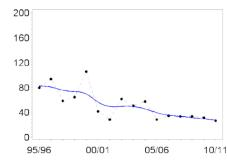


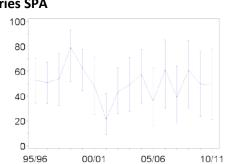


### **Site Trend**

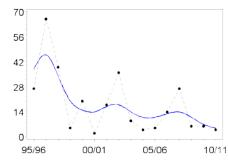
### Site trend relative to overall trend

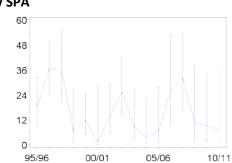
### **Ribble and Alt Estuaries SPA**

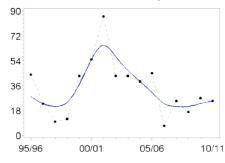


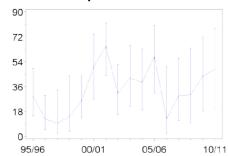


### **Mersey Estuary SPA**



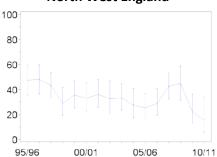


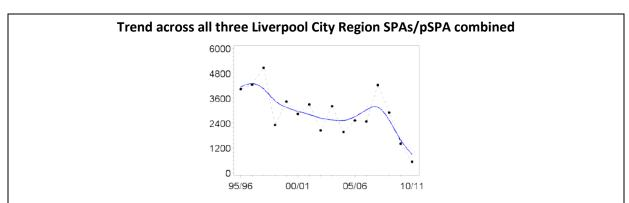




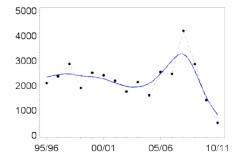
### **Golden Plover**

# Liverpool City Region SPAs/pSPAs relative to North West England

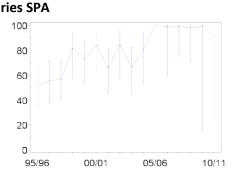




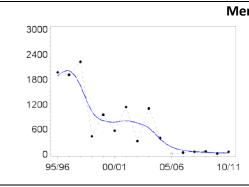
# Ribble and Alt Estuaries SPA

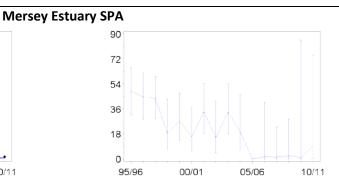


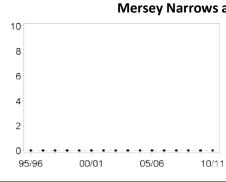
**Site Trend** 

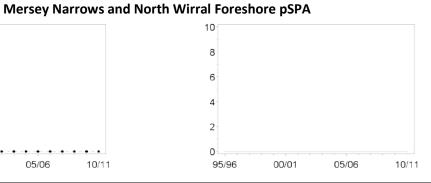


Site trend relative to overall trend

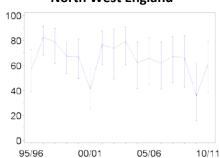


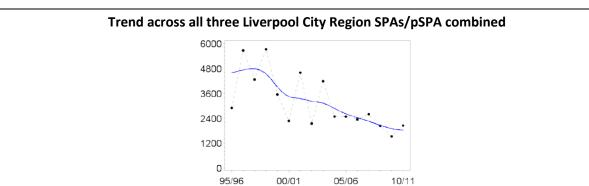




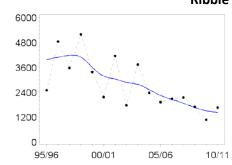


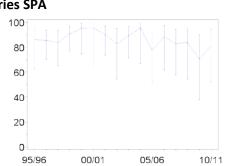
**Grey Plover** 

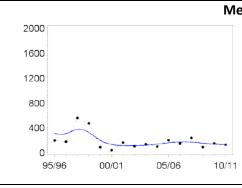


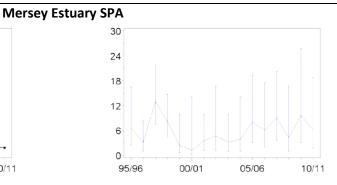


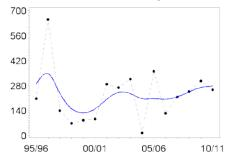
# Site Trend Site trend relative to overall trend Ribble and Alt Estuaries SPA

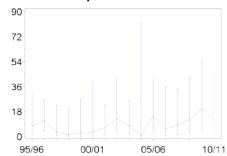






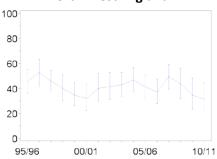


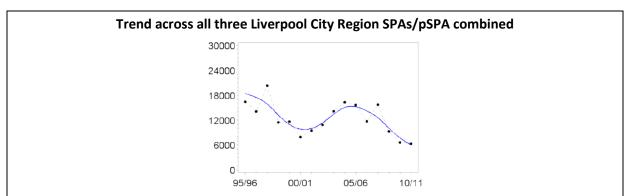




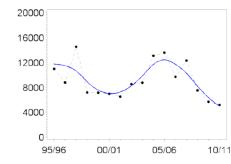
### Lapwing

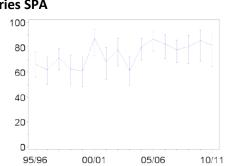
# Liverpool City Region SPAs/pSPAs relative to North West England

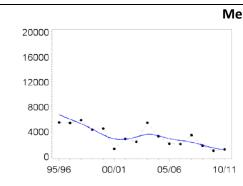


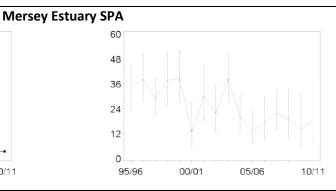


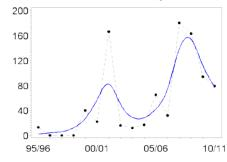
# Site Trend Ribble and Alt Estuaries SPA

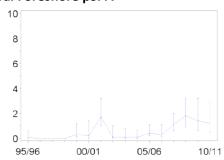






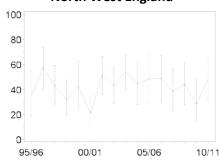




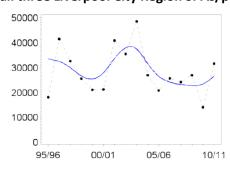


### Knot

# Liverpool City Region SPAs/pSPAs relative to North West England



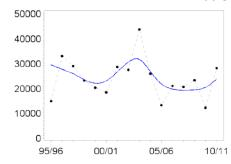
### Trend across all three Liverpool City Region SPAs/pSPA combined

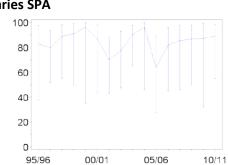


### **Site Trend**

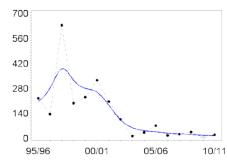
### Site trend relative to overall trend

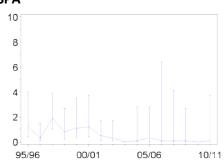
### **Ribble and Alt Estuaries SPA**

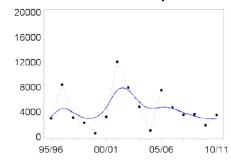


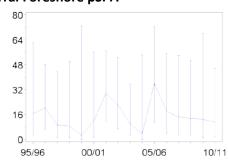


### **Mersey Estuary SPA**



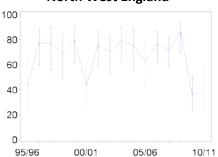




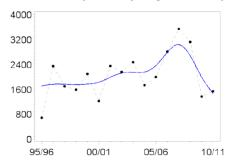


# Sanderling

# Liverpool City Region SPAs/pSPAs relative to North West England



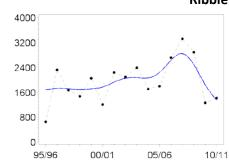


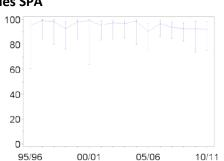


### Site Trend

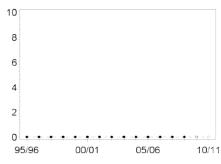
### Site trend relative to overall trend

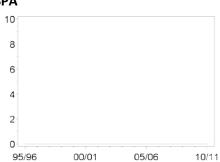
### **Ribble and Alt Estuaries SPA**

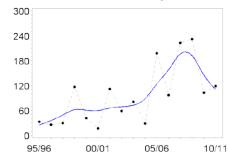


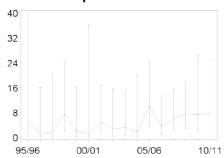


### **Mersey Estuary SPA**



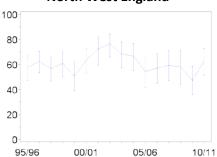




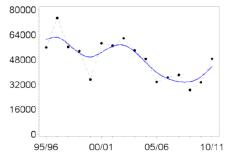


**Dunlin** 



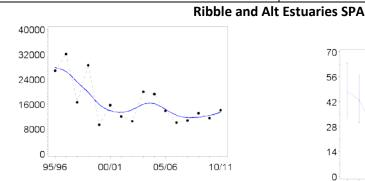






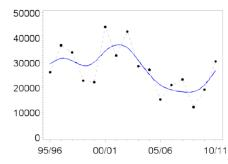
# Site Trend

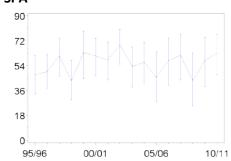
### Site trend relative to overall trend

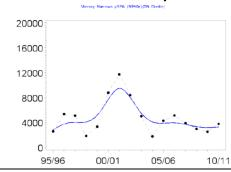





### **Mersey Estuary SPA**



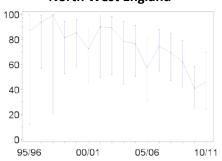




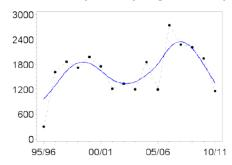


### **Black-tailed Godwit**

# Liverpool City Region SPAs/pSPAs relative to **North West England**







# Site Trend

# 00/01 05/06 10/11 95/96

3000

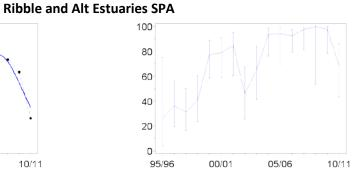
2400 1800

1200

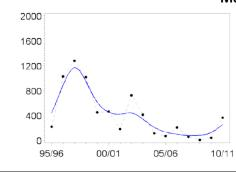
600

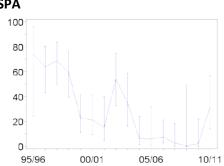
0

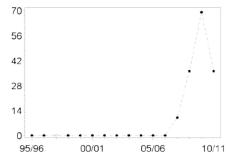
### Site trend relative to overall trend

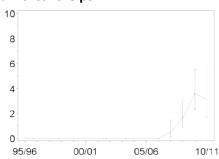


# **Mersey Estuary SPA**



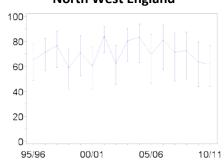


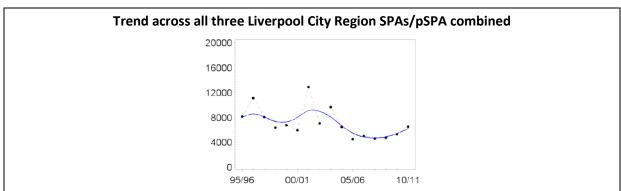




### **Bar-tailed Godwit**

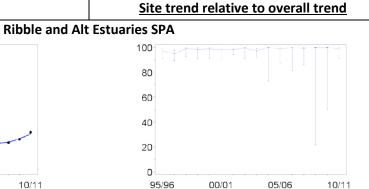
# Liverpool City Region SPAs/pSPAs relative to North West England

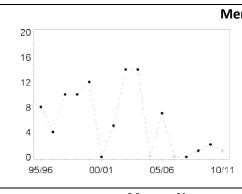


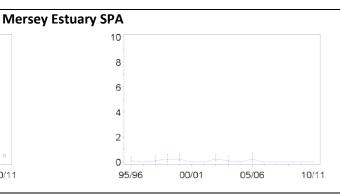


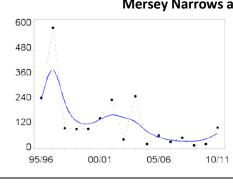
# Ribble 20000 16000 12000 8000 4000 95/96 00/01 05/06 10/11

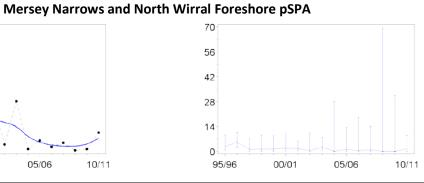
**Site Trend** 





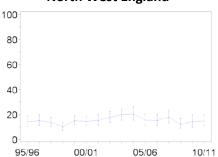




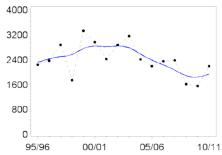


### Curlew

# Liverpool City Region SPAs/pSPAs relative to North West England



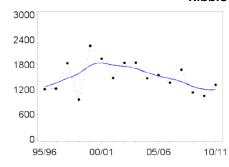


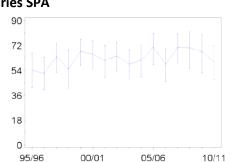


# Site Trend

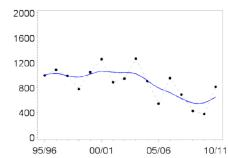
### Site trend relative to overall trend

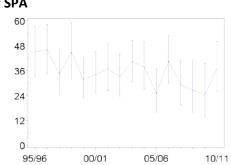
### **Ribble and Alt Estuaries SPA**

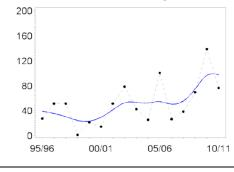


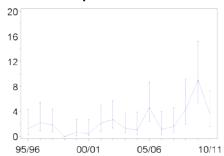


### **Mersey Estuary SPA**



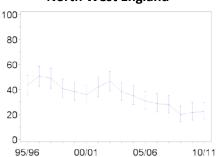




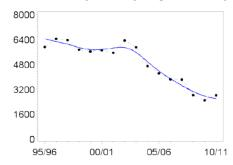


### Redshank

# Liverpool City Region SPAs/pSPAs relative to North West England



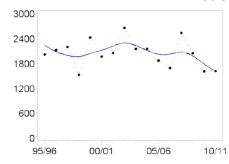


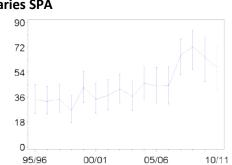


### **Site Trend**

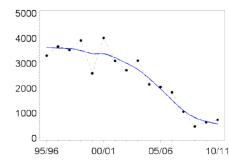
### Site trend relative to overall trend

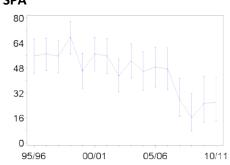
# Ribble and Alt Estuaries SPA

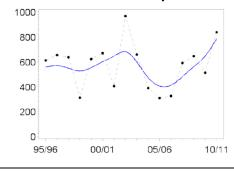


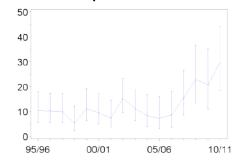


### **Mersey Estuary SPA**

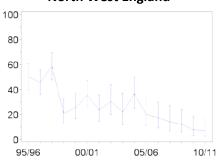


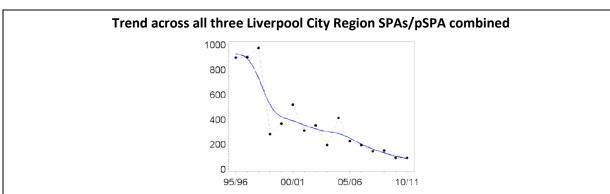






**Turnstone** 

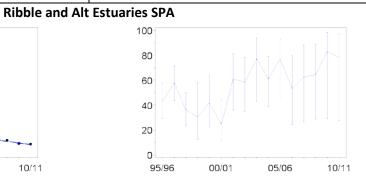


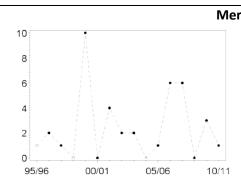


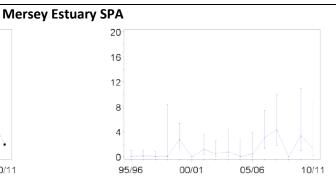
# **Site Trend**

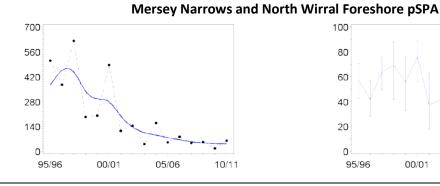
### Site trend relative to overall trend

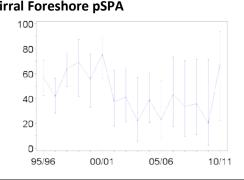
### 800 640 480 320 160 0 95/96 00/01 05/06 10/11





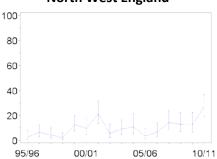




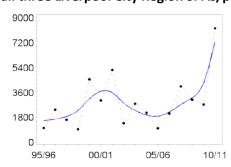


### **Black-headed Gull**

### Liverpool City Region SPAs/pSPAs relative to North West England



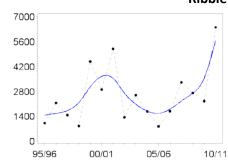
Trend across all three Liverpool City Region SPAs/pSPA combined

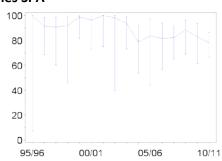


### Site Trend

### Site trend relative to overall trend

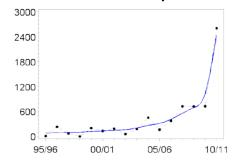
### **Ribble and Alt Estuaries SPA**

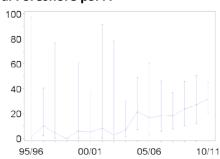




**Mersey Estuary SPA** 

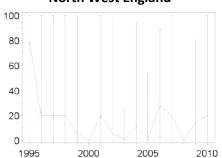
Counting of gulls is optional under the WeBS scheme and no gull counts have been undertaken during standard WeBS counts for this site



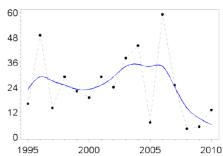


### Little Gull (summer)

# Liverpool City Region SPAs/pSPAs relative to **North West England**



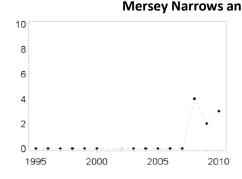


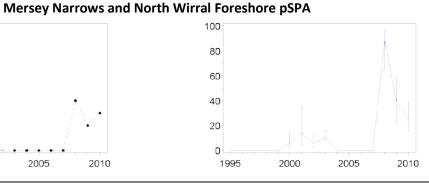


### **Site Trend** Site trend relative to overall trend **Ribble and Alt Estuaries SPA**

**Mersey Estuary SPA** 

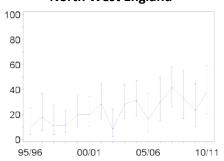
Counting of gulls is optional under the WeBS scheme and no gull counts have been undertaken during standard WeBS counts for this site

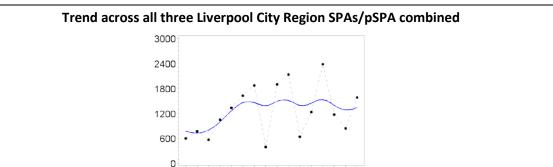




### **Common Gull**

# Liverpool City Region SPAs/pSPAs relative to North West England





05/06

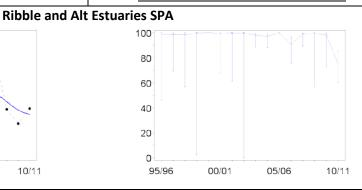
00/01

95/96

# Site Trend Ribble 3000 2400 1800 1200 600 95/96 00/01 05/06 10/11

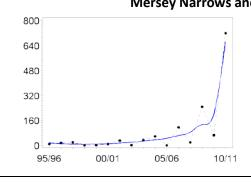
### Site trend relative to overall trend

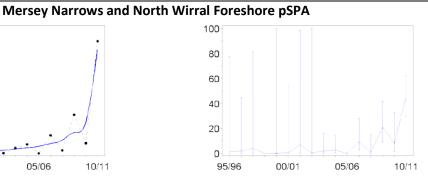
10/11



**Mersey Estuary SPA** 

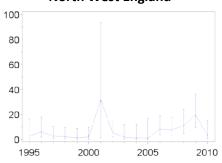
Counting of gulls is optional under the WeBS scheme and no gull counts have been undertaken during standard WeBS counts for this site



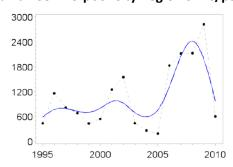


### Lesser Black-backed Gull (summer)

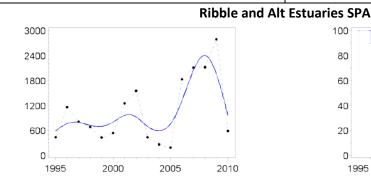
### Liverpool City Region SPAs/pSPAs relative to North West England

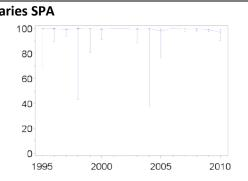


Trend across all three Liverpool City Region SPAs/pSPA combined



Site Trend Site trend relative to overall trend



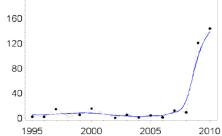


**Mersey Estuary SPA** 

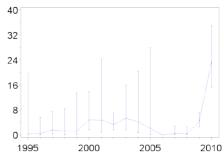
Counting of gulls is optional under the WeBS scheme and no gull counts have been undertaken during standard WeBS counts for this site

Mersey Narrows and North Wirral Foreshore pSPA

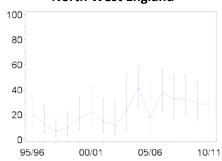


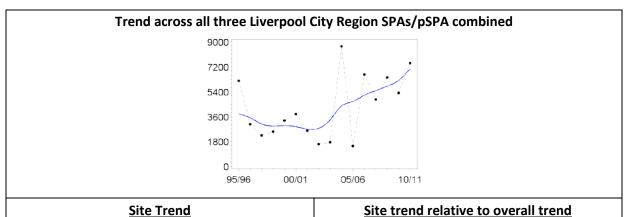


200

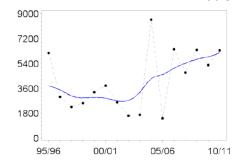


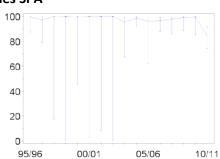
**Herring Gull** 





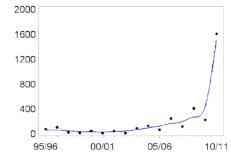
# Ribble and Alt Estuaries SPA

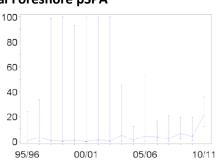




**Mersey Estuary SPA** 

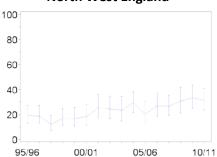
Counting of gulls is optional under the WeBS scheme and no gull counts have been undertaken during standard WeBS counts for this site

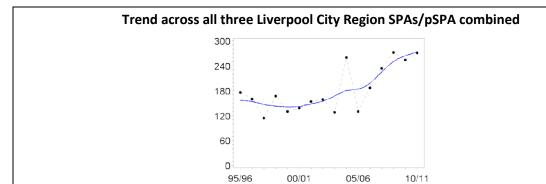




### **Great Black-backed Gull**

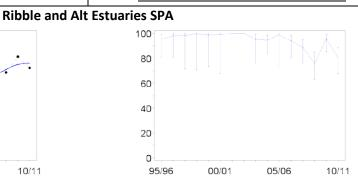
### Liverpool City Region SPAs/pSPAs relative to **North West England**





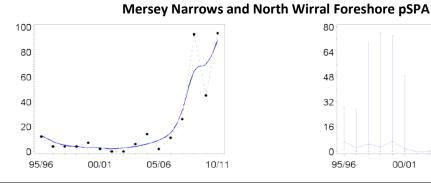
# **Site Trend** 300 240 180 120 60 0 00/01 05/06 10/11 95/96

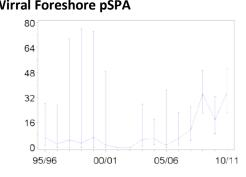
### Site trend relative to overall trend



**Mersey Estuary SPA** 

Counting of gulls is optional under the WeBS scheme and no gull counts have been undertaken during standard WeBS counts for this site

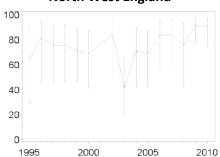


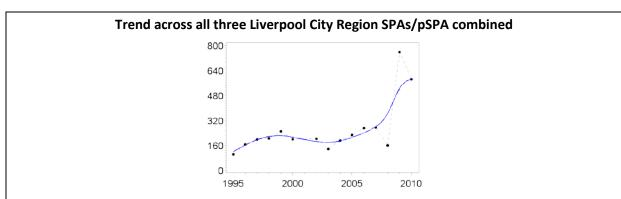


### **Common Tern (summer)**



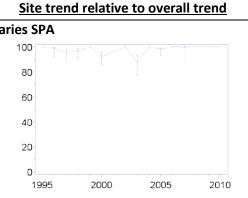
# Liverpool City Region SPAs/pSPAs relative to North West England

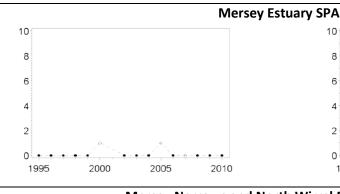


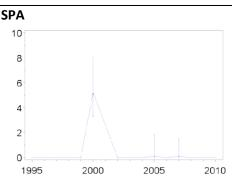


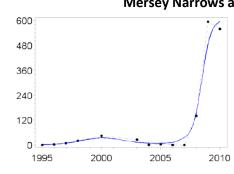
# Ribble and Alt Estuaries SPA 800 640 480 320 160 20 1995 2000 2005 2010 1995

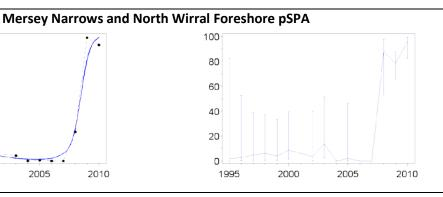
**Site Trend** 











### **Photo credits:**

Al Downie: Bar-tailed Godwit

Anne Cotton: Whooper Swan; Cormorant

Dawn Balmer: Knot

Derek Belsay: Herring Gull

Edmund Fellows: Great Black-backed Gull

Jill Packenham: Bewick's Swan; Teal; Great Crested Grebe; Ringed Plover; Common Tern

John Bowers: Shelduck; Grey Plover

John Harding: Lapwing; Dunlin; Black-tailed Godwit; Curlew; Black-headed Gull; Common Gull

Mike Weston: Common Scoter; Oystercatcher Neil Calbrade: Wigeon; Pintail; Sanderling

Nigel Clark: Golden Plover

Peter Wilson: Lesser Black-backed Gull

Richard Vaughan: Little Gull